





have

coloring book



## Tips:

 Choosing "actual size" as the size when you print is ideal. This will give you the most room to color, and make sure that none of the design is cut off the page.

Color digitally if you want to save ink!
Just take a screenshot of the page you
want, and open in your favorite art app.

Good Free apps for ipad: Paper (by WeTransfer) or Medibang Paint

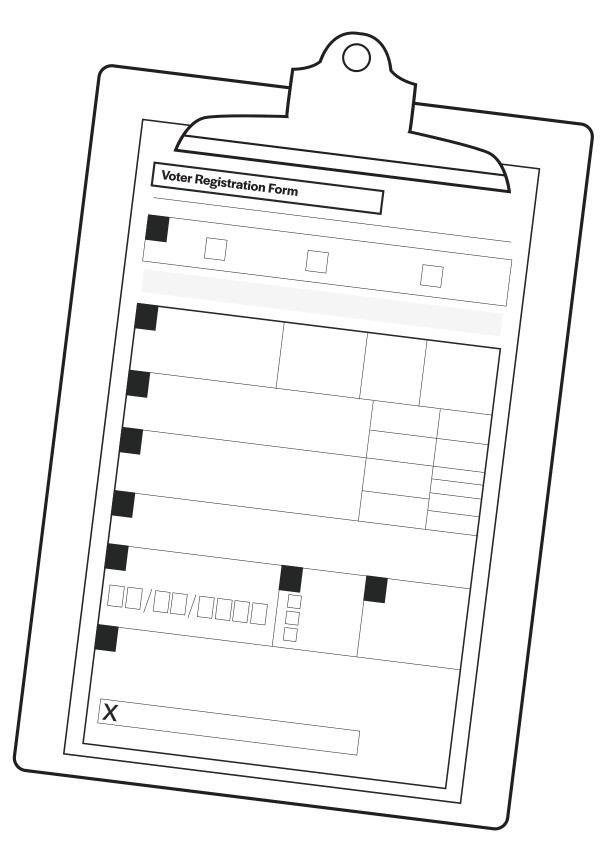
## How <sup>to</sup> share:

- 1. Snap a pic of your masterpiece
- 2. Tweet or Upload the photo to your story or feed and tag us: @texrising ! Don't forget to also tag your local chapter.
- **3.** If the page you colored talks about an issue you care abouttell us why it's important to you in the caption!
- **4** Use the hashtag **#CivicsInColor** for a chance to get featured!
- 5. Tell your friends! Coloring book can be downloaded at: txrising.org/CivicsinColor



**Texas Rising Coloring Sheet** 



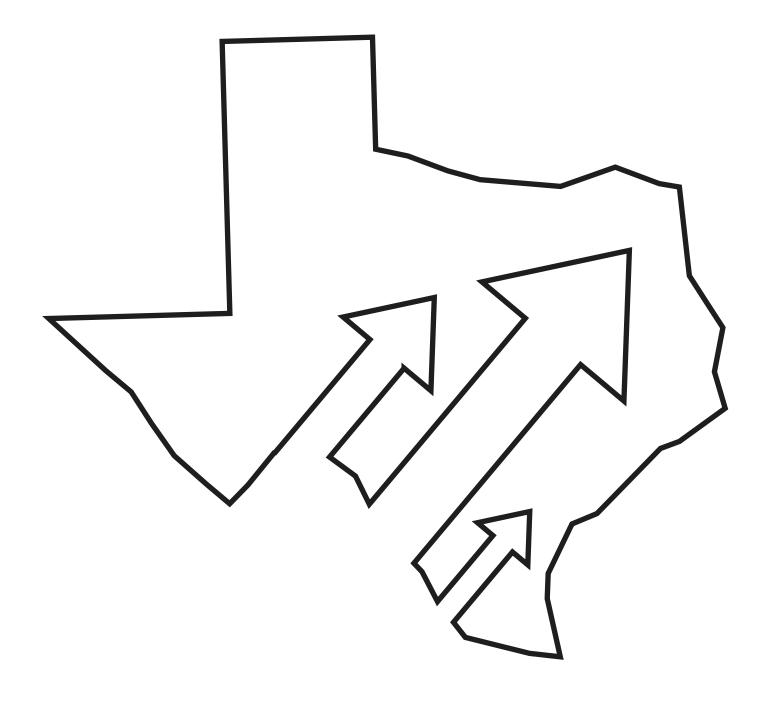









**#2** 















Make a selfie!







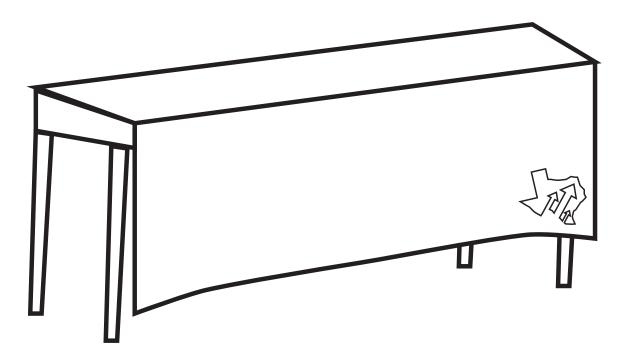








#6











BLACK LIVES MATTER



## **Texas Rising Coloring Sheet**

Call Your Reps!

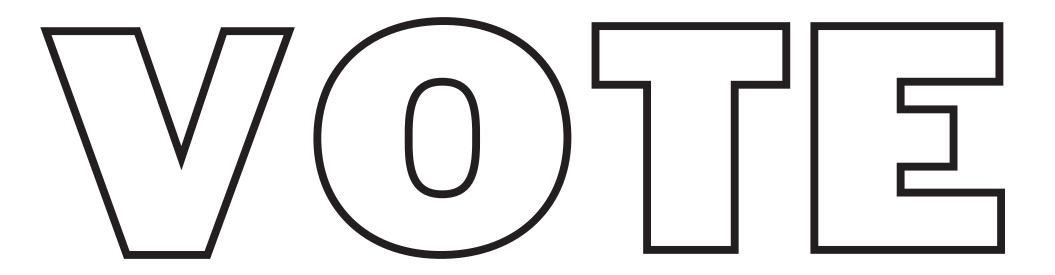
#8















@texrising



